

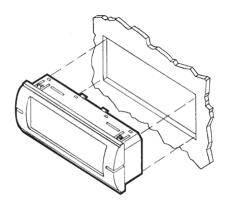
Mini M135 & M145 Digital Panel Meters



- 3/64 DIN Indicator
- Minimum depth requires less than 0.7" (17mm) behind the panel
- Snaps right into panel no mounting hardware required

Input Specifications			
DC Voltage			
Range	M135 Resolution	Input Impedance	Max Input (Unfused)
200mV	100µV	>100MΩ	50V
2V	1mV	10ΜΩ	250V
20V	10mV	10ΜΩ	250V
200V	100mV	10ΜΩ	250V

DC Current			
Range	M135 Resolution	Voltage Drop	Max Input (Unfused)
200μΑ	100nA	200mV	10mA
2mA	1μΑ	200mV	40mA
20mA	10μΑ	200mV	100mA
200mA	100μΑ	200mV	400mA



Specifications		
	DISPLAY	
Туре	7- segment LCD	
Height	0.5" (12.7mm)	
Decimal Point Position	User-Selectable	
Overrange Indication	Most significant = "1" other digits blank	
Backlighting	Optional negative image, red backlighting at 5, 10. 12, 24 or 48 DCV	
Polarity	Auto with "-" indication, "+" indication implied	
PO	WER REQUIREMENTS	
DC Power	±5V, +5V and +9V Low Power Indication included with 9V units	
Power supply current	2mA max	
Backlight supply current	50mA typical For 24 and 48 DCV, 10mA typical	
ACCURACY @ 25°C	3 1/2 digit: ± (0.1% of reading + 1 count)	
7.000.0.10.10.20.0	4 1/2 digit: ± (0.04% of reading + 1 count)	
	ENVIRONMENTAL	
Operating Temperature	0 to 55°C	
Storage Temperature	-10 to 60°C	
Relative Humidity	0 to 85° non-condensing @ 40°C	
Warmup time	Less than 20 minutes	
Temperature Coefficient	(All inputs) ± (0.02% of input ± 0.2 digit) / °C	
	NOISE DE LECTION	
LUADO.	NOISE REJECTION	
NMRR	60dB, 50/60 Hz	
CMRR	(with 1KΩ unbalanced @ 60Hz) 90dB min	
Δ	TO D CONVERSION	
Technique Integrating		
Rate	3 samples/second-typical	
Paral	MECHANICAL	
Bezel	0.94" x 2.83"	
Depth Panel outout	0.43"	
Panel cutout	0.89" x 2.71" (22.6 mm x 68.8 mm)	
Weight	1.0 oz. (28.3 g)	
Case Material	94-VO, UL-rated ABS	

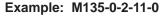
Rev. 07-01-13

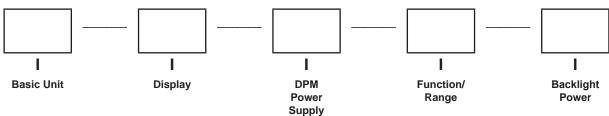


Mini M135 & M145 Digital Panel Meters

Ordering Information -

Mini indicators can be configured by making an entry in each section below.





Select From Each One Below		
Basic Unit		
M135	3 1/2 Digit LCD	
M145	4 1/2 Digit LCD	

Display		
	0	Non Backlit
	1	Negative Read Backlight

DPM Power Supply		
	0	+ 5 DCV
	1	± 5 DCV
	2	+ 9 DCV

Select From Ea		
Function / Range		
11	200 DCmV	
12	2 DCV	
13	20 DCV	
14	200 DCV	
21	200 DC μ A	
22	2 DCmA	
23	20 DCmA	
24	200 DCmA	

One Below		
Backlight Power		
0		None
	1	5 DCV
	2	10 DCV
	3	12 DCV
	4	24 DCV
	5	48 DCV

Mounting Requirements -

The Mini indicators require a panel cutout of 2.71" (68.8mm) wide by 0.89" (22.6mm) high, and a panel area of 0.94" (24mm) high by 2.83" (72mm) wide.

The depth behind the panel, including terminals, is 0.7" (17.8mm).

The front bezel protrudes 0.16" (4mm) from the front of the mounting surface.

The unit will snap-mount into panels from 0.050" to 0.125" thick.

A 12-pin connector with 6" wire leads is included with each unit for quick installation.

Installation and Panel Cutout -

