■ DIGITAL MULTIMETER with Non-Contact Detection

# 5231





# **Statement of Compliance**

Chauvin Arnoux®, Inc. d.b.a. AEMC® Instruments certifies that this instrument has been calibrated using standards and instruments traceable to international standards.

We guarantee that at the time of shipping your instrument has met its published specifications.

An NIST traceable certificate may be requested at the time of purchase, or obtained by returning the instrument to our repair and calibration facility, for a nominal charge.

The recommended calibration interval for this instrument is 12 months and begins on the date of receipt by the customer. For recalibration, please use our calibration services. Refer to our repair and calibration section at www.aemc.com.

Catalog #: 2125.64					
Model #: 5231					
Please fill in the appropriate date as indicated:					
Date Received:					
Date Calibration Due:					



Serial #

Chauvin Arnoux®, Inc. d.b.a AEMC® Instruments www.aemc.com

### **Table of Contents**

1.	INTI	RODUCTION	3
	1.1	International Electrical Symbols	4
	1.2	Definition of Measurement Categories	4
	1.3	Receiving Your Shipment	5
	1.4	Ordering Information	5
		1.4.1 Accessories and Replacement Parts	5
2.	PRO	DUCT FEATURES	6
	2.1	Description	6
	2.2	Control Features	7
	2.3	Display Features	8
	2.4	Button Functions	8
	2.5	Rotary Functions	9
3.	0PE	RATION	10
	3.1	Turning the Multimeter ON	10
	3.2	Turning the Multimeter OFF	10
	3.3	Activating/Deactivating Auto-OFF	10
	3.4	Auto and Manual Range Selection	10
	3.5	Non-Contact Voltage (NCV)	11
	3.6	Voltage Measurement	11
	3.7	Resistance Measurement	12
	3.8	Continuity Test	13
	3.9	Diode Test	14
	3.10	Current Measurement Using a Clamp-on Probe	15
4.	MAI	NTENANCE	16
	4.1	Warning	16
	4.2	Battery Replacement	
	4.3	Cleaning	16

5.	SPECIFICATIONS	17
Re	pair and Calibration	19
Tec	chnical and Sales Assistance	19
Lin	nited Warranty	20
Wa	rranty Repairs	20

#### **CHAPTER 1**

### INTRODUCTION

# $\triangle$ Warning $\triangle$

This device complies with safety standard IEC-61010-1 (Ed 2–2001) for voltages up to 1000V CAT III or 600V CAT IV, at an altitude below 2000m, indoors, with a pollution level of not more than 2.

Failure to observe the safety instructions may cause an electric shock, fire, explosion, or destruction of the instrument and of the installations.

- Do not use the instrument in an explosive atmosphere or in the presence of flammable gases or fumes.
- Do not use the instrument on networks of which the voltage or category exceeds those mentioned.
- Do not exceed the rated maximum voltages and currents between terminals or with respect to earth/ground.
- Do not use the instrument if it appears to be damaged, incomplete, or not properly closed.
- Before each use, check the condition of the insulation on the leads, housing, and accessories. Any element of which the insulation is deteriorated (even partially) must be set aside for repair or scrapped.
- Use leads and accessories rated for voltages and categories at least equal to those of the instrument.
- Observe the environmental conditions of use.
- Do not modify the instrument and do not replace components with "equivalents". Repairs and adjustments must be done by approved qualified personnel.
- Replace the battery as soon as the symbol appears
   on the display unit. Disconnect all leads before opening the
   battery compartment cover.
- Use personal protective equipment when conditions require.
- Keep your hands away from unused terminals of the instrument.
- When handling probes or contact tips, keep your fingers behind the guards.

#### 1.1 International Electrical Symbols

	Signifies that the instrument is protected by double or reinforced insulation.
Â	This symbol on the instrument indicates a WARNING that the operator must refer to the user manual for instructions before operating the instrument. In this manual, the symbol preceding instructions indicates that if the instructions are not followed, bodily injury, installation/sample and/or product damage may result.
C€	Compliance with the Low Voltage & Electromagnetic Compatibility European directives (73/23/CEE & 89/336/CEE)
~	AC – Alternating current
~	AC or DC – Alternating or direct current
<u>A</u>	Risk of electric shock. The voltage at the parts marked with this symbol may be dangerous.
•	Important instructions to read and understand completely.
i	Important information to acknowledge.
<u>_</u>	Ground/Earth symbol
<u> </u>	In conformity with WEEE 2002/96/EC

### 1.2 Definition of Measurement Categories

- **CAT I:** For measurements on circuits not directly connected to the AC supply wall outlet such as protected secondaries, signal level, and limited energy circuits.
- **CAT II:** For measurements performed on circuits directly connected to the electrical distribution system. Examples are measurements on household appliances or portable tools.
- **CAT III:** For measurements performed in the building installation at the distribution level such as on hardwired equipment in fixed installation and circuit breakers.
- **CAT IV:** For measurements performed at the primary electrical supply (<1000V) such as on primary overcurrent protection devices, ripple control units, or meters.

### 1.3 Receiving Your Shipment

Upon receiving your shipment, make sure that the contents are consistent with the packing list. Notify your distributor of any missing items. If the equipment appears to be damaged, file a claim immediately with the carrier and notify your distributor at once, giving a detailed description of any damage. Save the damaged packing container to substantiate your claim.

#### 1.4 Ordering Information

#### 1.4.1 Replacement Parts

Soft Carrying Case	Cat. #2121.54
Set of 2, Color-coded 5 ft leads with safety n	eedle tips (2mm)
{1000V CAT IV 15A)	Cat. #2140.68
Multifix mounting system	Cat. #5000.44

Order Accessories and Replacement Parts Directly Online
Check our Storefront at <a href="https://www.aemc.com">www.aemc.com</a> for availability

#### **CHAPTER 2**

### **PRODUCT FEATURES**

#### 2.1 Description

The Model 5231 is a TRMS digital multimeter, specially designed to combine the various functions and measurements of the following electrical quantities:

- Non-contact detection of presence of network voltage (NCV function)
- AC voltmeter with low input impedance (voltage measurements for electricity and electrical engineering)
- AC/DC voltmeter with high input impedance (voltage measurements for electronics)
- Ohmmeter
- Continuity test with buzzer
- · Diode test
- Ammeter (measurement using current clamp-on probe)

### 2.2 Control Features

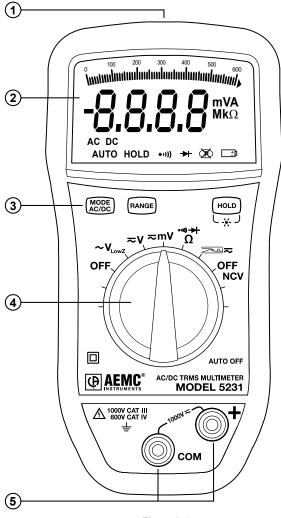


Figure 2-1

- 1. NCV detection sensor (see § 3.5)
- 2. Analog and digital display (see § 2.3)
- 3. Function buttons (see § 2.4)
- 4. Rotary switch (see § 2.5)
- 5. Positive (Red) input and COM (Black) input

# 2.3 Display Features

lcon	Function				
AC	Alternating Current				
DC	Direct Current				
AUTO	The Automatic Range symbol indicates that the instrument will automatically adjust to the correct measurement range when taking the measurement				
HOLD	Freezes the display of the measurement				
m	Prefix "mili"				
V	Voltage				
Α	Ampere				
М	Prefix "Mega"				
k	Prefix "kilo"				
Ω	Ohm				
OL	The Overload symbol is displayed when the signal measured exceeds the range of the device				
_ <u>+</u> )	Low Battery				
•1))	Continuity Beeper Enabled				
<b>→</b>	Diode Test				
<b>X</b>	Auto Power OFF function activated				

### 2.4 Button Functions

Button	Function						
MODE AC/DC	<ul> <li>Measurement type selection         NOTE: The DC mode is activated by default     </li> <li>Activates/Deactivates the Auto-OFF function at start-up (see § 3.3)</li> </ul>						
RANGE	<ul> <li>Allows manual selection of a measurement range (short press)</li> <li>Returns to Auto-Range mode (long press &gt; 2s) NOTE: Continuity and Diode modes are not Auto-ranging</li> </ul>						
HOLD	<ul> <li>Freezes/Unfreezes the display of the measured value (short press)</li> <li>Activates/Deactivates the display backlight ★ (long press &gt; 2s)</li> </ul>						

# 2.5 Rotary Functions

Range	Function				
OFF Powers down the multimeter					
~V <sub>LowZ</sub> Low impedance AC voltage measurement					
≂V	AC or DC voltage measurement (V)				
<b>≂mV</b> AC or DC voltage measurement (mV)					
•m- <del>&gt; </del> Ω	Resistance measurement Continuity test Diode test				
Current measurement with AC or DC clamp, ratio 1mV/A					
OFF NCV	NCV (Non-contact Voltage) + Partial OFF mode of the multimeter (NCV function active)				

### **OPERATION**

#### 3.1 Turning the Multimeter ON

Turn the switch to the appropriate function. All segments of the display will light for a few seconds. The screen corresponding to the chosen function will then appear. The multimeter is now ready for measurements.

#### 3.2 Turning the Multimeter OFF

To turn the meter off manually, turn the switch to **OFF**. If left unused for 15 minutes, the meter will turn off automatically. At 14 minutes, five beeps warn that the meter is about to be turned off. To turn back on, press any button on the unit.



**NOTE:** The position does not completely turn the multimeter off. It remains active for non-contact detection of the presence of network voltage (NCV).

### 3.3 Activating/Deactivating Auto-OFF

By default, Auto-OFF is activated and the 🕱 symbol is displayed.

A long press on the MODE button during start-up, while turning the switch to any range, deactivates the Auto-OFF function. The 🕱 symbol is not displayed.

#### 3.4 Auto and Manual Range Selection

By default, the meter is in auto-range. This is indicated by the **AUTO** symbol on the display. While on, the instrument will automatically adjust to the correct measurement range when taking the measurement.

To change the range selection to Manual, press the RANGE button.

#### 3.5 Non-Contact Voltage (NCV)

- Turn the rotary switch to the NCV position.
- Move the Model 5231 (NCV detection sensor) close to the potentially live conductor(s) (presence of phase).

If a network voltage of 90V or greater is present, the back-lighting lights up red, otherwise, it remains off.

#### 3.6 Voltage Measurement

The Model 5231 measures AC voltage at low input impedance (VLowZ), DC and AC voltages.

- Set the switch to ~V<sub>LowZ</sub>, ≂V, or ≂mV. When set to ~V<sub>LowZ</sub> the device is in AC mode only.
- For ≂**v** or ≂**mv**, select AC or DC by pressing MODE. By default the meter is in DC mode.
- Insert the red lead to the red "+" input jack and the black lead to the black "COM" input jack.
- · Connect the test probe tips to the sample under test.

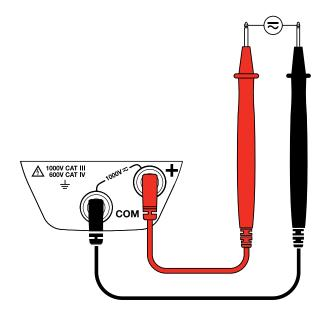


Figure 3-1

#### 3.7 Resistance Measurement



**WARNING:** When making a resistance measurement, make sure that the power is off (de-energized circuit). It is also important that all capacitors in the measured circuit be fully discharged.

- Turn the rotary switch to the Ω position.
- Insert the red lead to the red "+" input jack and the black lead to the black "COM" input jack.
- · Connect the test probe tips to the sample under test.

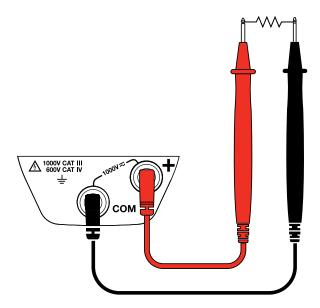


Figure 3-2

#### 3.8 Continuity Test



**WARNING:** When making a resistance measurement, make sure that the power is off (de-energized circuit).

- Turn the rotary switch to the  $\stackrel{\bullet \emptyset \rightarrow \downarrow}{\Omega}$  position.
- Press the (MODE button. The •1)) symbol is displayed.
- Insert the red lead to the red "+" input jack and the black lead to the black "COM" input jack.
- · Connect the test probe tips to the sample under test.
- The buzzer sounds when the circuit to be checked is DC or has a resistance of less than  $100\Omega \pm 3\Omega$ .

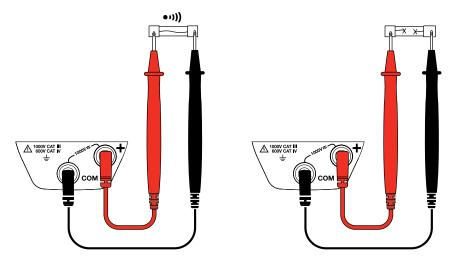


Figure 3-3

#### 3.9 Diode Test



**WARNING:** When making a diode measurement, make sure that the power is off (de-energized circuit).

- Turn the rotary switch to the  $\stackrel{\bullet \circ \circ}{\Omega}$  position.
- Press the MODE button twice. The → symbol is displayed.
- Insert the red lead to the red "+" input jack and the black lead to the black "COM" input jack.
- Connect the test probe tips to the sample under test.

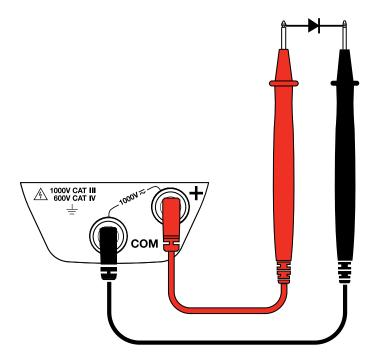


Figure 3-4

### 3.10 Current Measurement Using a Clamp-on Probe

- Turn the rotary switch to the <u>¬</u> position.
- Select AC or DC by pressing the MODE button. By default the meter is in AC mode. Depending on the selection, the screen displays AC or DC.
- Insert the current probe's red lead to the red "+" input jack and the black lead to the black "COM" input jack.
- Clamp the current probe around the current carrying conductor to be tested.

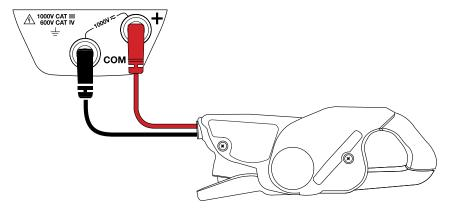


Figure 3-5

#### **CHAPTER 4**

## **MAINTENANCE**

# 4.1 Warning 🛕

- Remove the test leads from any input before opening the case. Do not operate the instrument without a battery case cover.
- To avoid electrical shock, do not attempt to perform any servicing unless you are qualified to do so.
- If the meter is not going to be used for a long period of time, take out the batteries. Do not store the meter in high temperatures or high humidity.
- To avoid electrical shock and/or damage to the instrument, do not get water or other foreign agents into the probe.

### 4.2 Battery Replacement

- The batteries will need to be replaced when the symbol appears on the display.
- The meter must be in the OFF position and disconnected from any circuit or input.
- Using a screwdriver, unscrew the four screws of the battery compartment cover on the back of the housing.
- Replace the old battery with one new 9V battery, observing the polarity.
- · Replace the battery compartment cover and tighten the screws.

### 4.3 Cleaning

- Disconnect all leads from the instrument and set the switch to OFF.
- To clean the instrument, wipe the case with a damp cloth and mild detergent. Do not use abrasives or solvents. Dry thoroughly before use.
- Do not get water inside the case. This may lead to electrical shock or damage to the instrument.

# **SPECIFICATIONS**

Reference Conditions: Accuracy given @ 23°C ± 2°C; Relative Humidity 45 to 75%; Supply Voltage 8.5V ± 0.5V

ELECTRICAL							
DC (mVDC)	60m <b>V</b>			600mV			
Resolution	0.01mV			0.1mV			
Accuracy (±)	1%	+ 12cts			0.6%	+ 2cts	
Input Impedance			101	MΩ			
DC (VDC)	600mV	6V	60	V	600V	1000V*	
Resolution	0.1mV	0.001V	0.0	)1V	0.1V	1V	
Accuracy (±)	0.6% + 2cts		0.2% -	+ 2cts		0.2% + 2cts	
Input Impedance			101	MΩ			
AC (mVac trms)	(	60mV			600	)mV	
Resolution	0	.01mV			0.1mV		
Accuracy (±) 40 to 60Hz	2% + 12cts			2% + 3cts			
Accuracy (±) 60Hz to 1kHz	2.5%	6 + 12cts		2.5% + 3cts			
Input Impedance			101	ΩN			
AC (VAC TRMS)	6V	60V	'		V009	1000V	
Resolution	0.001V	0.01	V		0.1V	1V	
Accuracy (±) 40 to 60Hz	2% + 3cts				2.5% + 3cts		
Accuracy (±) 60Hz to 1kHz	2.5% + 3cts			2.5% + 3cts			
Input Impedance	10ΜΩ		MΩ				
AC (VAC LowZ TRMS)*	6V 60V			(	600V	1000V	
Resolution	0.001V 0.01V 0.1V				0.1V	1V	
Accuracy (±) 40 to 60Hz	2% + 10cts						
Input Impedance	270kΩ						

<sup>\*</sup> According to safety rules, 1000V range is limited to 600V.

<sup>\*</sup>NOTE: A low input impedance serves to eliminate the effects of interference voltages due to the supply network, and makes it possible to measure an AC voltage with a minimum of error.

Resistance         600Ω         6kΩ         60kΩ         60kΩ         60kΩ         60kΩ         60kΩ         60MΩ           Resolution         0.1Ω         0.01kΩ         0.01kΩ         0.1kΩ         0.001MΩ         0.01MΩ           Accuracy (±)         800Ω         0.3% + 4cts         0.5% + 20cts           Measurement Current         -0.35mA         -0.1Ω         -0.35mA           Accuracy (±)         Audible signal < 20Ω + 3Ω         -0.001V           Open-circuit Voltage         -0.9mA         -0.9mA           Measurement Current         <0.9mA         -0.9mA           Accuracy (±)         2% + 5cts         -0.9mA           Accuracy (±)         2% + 5cts         -0.9mA           Accuracy (±)         40max 1 klaine         -0.9mA           Accuracy (±)         40max 1 klaine         -0.1A	ELECTRICAL							
Accuracy (±)   2% + 2cts   0.3% + 4cts   0.5% + 20cts	Resistance	600Ω	<b>6k</b> Ω	<b>60k</b> Ω	<b>600k</b> Ω	6ΜΩ	<b>60M</b> Ω	
Continuity Test         600Ω           Resolution         0.1Ω           Measurement Current         < 0.35mA           Accuracy (±)         Audible signal < 20Ω + 3Ω           Diode Test         2.8V           Resolution         0.001V           Open-circuit Voltage         < 2.8V           Measurement Current         < 0.9mA           Accuracy (±)         2% + 5cts           AC/DC Current (with clamp having a ratio of 1mV/1A)           Range         600A           Resolution         0.1A           Accuracy (±)         40Hz to 1kHz; 2.0% + 2cts*           Power         9V (6LR61) alkaline battery           Battery Life         > 100 hours           Auto Power OFF         Automatic shut down after 15 minutes of no use           ENVIRONMENTAL         Operating Temp.           32° to 122°F (0° to 50°C)           Storage Temp.         -4° to 158°F (-20° to 70°C)           Operating RH         ≤ 90% at 104°F (40°C)           Storage RH         ≤ 50% at 140°F (60°C)           MECHANICAL         Dimension         6.1 x 2.95 x 2.17" (155 x 75 x 55mm)           Weight         11 oz (320g) with battery           Measurement Acquisition         3 times per second           Bargraph	Resolution	0.1Ω	0.001kΩ	0.01kΩ	$0.1 \mathrm{k}\Omega$	$0.001 \mathrm{M}\Omega$	0.01MΩ	
Resolution	Accuracy (±)	2% + 2cts	- 2cts 0.3% + 4cts 0.5%			0.5% + 20cts		
Measurement Current	Continuity Test			6	00Ω			
Current         < 0.35mA	Resolution			0	.1Ω			
Diode Test				< 0	.35mA			
Resolution         0.001V           Open-circuit Voltage         < 2.8V           Measurement Current         < 0.9mA           Accuracy (±)         2% + 5cts           AC/DC Current (with clamp having a ratio of 1mV/1A)           Range         600A           Resolution         0.1A           Accuracy (±)         40Hz to 1kHz; 2.0% + 2cts*           Power         9V (6LR61) alkaline battery           Battery Life         > 100 hours           Auto Power OFF         Automatic shut down after 15 minutes of no use           ENVIRONMENTAL         Operating Temp.           32° to 122°F (0° to 50°C)           Storage Temp.         -4° to 158°F (-20° to 70°C)           Operating RH         ≤ 90% at 104°F (40°C)           Storage RH         ≤ 50% at 140°F (60°C)           MECHANICAL         Dimension         6.1 x 2.95 x 2.17" (155 x 75 x 55mm)           Weight         11 oz (320g) with battery           Measurement Acquisition         3 times per second           Bargraph         61 segments, refresh interval 30ms           SAFETY         Safety Rating         IEC/EN 61010-1, 1000V CAT III, 600V CAT IV; Pollution Degree 2           Double Insulated         Yes           Electro-magnetic Compatibility         EN-61326/A2:2001	Accuracy (±)		A	Audible signa	$al < 20\Omega +$	$3\Omega$		
Open-circuit	Diode Test			2	2.8V			
Voltage	Resolution			0.	001V			
Current         < 0.9mA           Accuracy (±)         2% + 5cts           AC/DC Current (with clamp having a ratio of 1mV/1A)           Range         600A           Resolution         0.1A           Accuracy (±)         40Hz to 1kHz; 2.0% + 2cts*           Power         9V (6LR61) alkaline battery           Battery Life         > 100 hours           Auto Power OFF         Automatic shut down after 15 minutes of no use           ENVIRONIMENTAL         Operating Temp.           Operating Temp.         32° to 122°F (0° to 50°C)           Storage Temp.         -4° to 158°F (-20° to 70°C)           Operating RH         ≤ 90% at 104°F (40°C)           Storage RH         ≤ 50% at 140°F (60°C)           MECHANICAL         Dimension           Dimension         6.1 x 2.95 x 2.17" (155 x 75 x 55mm)           Weight         11 oz (320g) with battery           Measurement Acquisition         3 times per second           Bargraph         61 segments, refresh interval 30ms           SAFETY           Safety Rating         IEC/EN 61010-1, 1000V CAT III, 600V CAT IV; Pollution Degree 2           Double Insulated         Yes           Electro-magnetic Compatibility         Image (1000000000000000000000000000000000000				<	2.8V			
AC/DC Current (with clamp having a ratio of 1mV/1A)  Range Resolution 0.1A  Accuracy (±) 40Hz to 1kHz; 2.0% + 2cts*  Power 9V (6LR61) alkaline battery  Battery Life > 100 hours  Auto Power OFF Automatic shut down after 15 minutes of no use  ENVIRONMENTAL Operating Temp. 32° to 122°F (0° to 50°C)  Storage Temp4° to 158°F (-20° to 70°C) Operating RH ≤ 90% at 104°F (40°C)  Storage RH ≤ 50% at 140°F (60°C)  MECHANICAL Dimension 6.1 x 2.95 x 2.17" (155 x 75 x 55mm)  Weight 11 oz (320g) with battery  Measurement Acquisition Bargraph 61 segments, refresh interval 30ms  SAFETY  Safety Rating IEC/EN 61010-1, 1000V CAT III, 600V CAT IV; Pollution Degree 2  Double Insulated Electro-magnetic Compatibility  Drop Test 1m (in accordance with standard IEC-68-2-32)  Case Protection IP54 as per EN 60529				< (	).9mA			
Range Resolution  O.1A  Accuracy (±)  Power  Battery Life Auto Power OFF ENVIRONMENTAL Operating Temp.  Storage Temp.  Operating RH Storage RH  MECHANICAL Dimension  Bargraph Bergraph Bergrap	Accuracy (±)			2%	+ 5cts			
Resolution	AC/DC Current (with	clamp havi	ing a ratio (	of 1mV/1A)				
Accuracy (±)  Power  Power  Battery Life  Auto Power OFF  Automatic shut down after 15 minutes of no use  ENVIRONMENTAL  Operating Temp.  32° to 122°F (0° to 50°C)  Storage Temp.  -4° to 158°F (-20° to 70°C)  Operating RH  ≤ 90% at 104°F (40°C)  Storage RH  MEGHANICAL  Dimension  6.1 x 2.95 x 2.17" (155 x 75 x 55mm)  Weight  11 oz (320g) with battery  Measurement  Acquisition  Bargraph  61 segments, refresh interval 30ms  SAFETY  Safety Rating  IEC/EN 61010-1, 1000V CAT III, 600V CAT IV; Pollution Degree 2  Double Insulated  Electro-magnetic Compatibility  Drop Test  1m (in accordance with standard IEC-68-2-32)  Case Protection  Power  9V (6LR61) alkaline battery  > 100 hours  Automatic shut down after 15 minutes of no use  120 to 50°C)  120°C to 50°C)  50°C)  50°C)  4° to 158°F (-20° to 70°C)  50°C)  50°C)  50°C)  61 x 2.95 x 2.17" (155 x 75 x 55mm)  Weight  1 to z (320g) with battery  Measurement  Acquisition  Bargraph  61 segments, refresh interval 30ms  SAFETY  Safety Rating  IEC/EN 61010-1, 1000V CAT III, 600V CAT IV; Pollution Degree 2  Double Insulated  Fen-61326/A2:2001  Drop Test  1m (in accordance with standard IEC-68-2-32)	Range			6	00A			
Power 9V (6LR61) alkaline battery  Battery Life > 100 hours  Auto Power OFF Automatic shut down after 15 minutes of no use  ENVIRONMENTAL  Operating Temp. 32° to 122°F (0° to 50°C)  Storage Temp4° to 158°F (-20° to 70°C)  Operating RH ≤ 90% at 104°F (40°C)  Storage RH ≤ 50% at 140°F (60°C)  MIECHANICAL  Dimension 6.1 x 2.95 x 2.17" (155 x 75 x 55mm)  Weight 11 oz (320g) with battery  Measurement Acquisition 3 times per second  Bargraph 61 segments, refresh interval 30ms  SAFETY  Safety Rating IEC/EN 61010-1, 1000V CAT III, 600V CAT IV; Pollution Degree 2  Double Insulated Yes  Electro-magnetic Compatibility EN-61326/A2:2001  Drop Test 1m (in accordance with standard IEC-68-2-32)  Case Protection IP54 as per EN 60529	Resolution				).1A			
Battery Life       > 100 hours         Auto Power OFF       Automatic shut down after 15 minutes of no use         ENVIRONMENTAL       32° to 122°F (0° to 50°C)         Operating Temp.       -4° to 158°F (-20° to 70°C)         Storage Temp.       -4° to 158°F (-20° to 70°C)         Operating RH       ≤ 90% at 104°F (40°C)         Storage RH       ≤ 50% at 140°F (60°C)         MIECHANICAL       0.1 x 2.95 x 2.17" (155 x 75 x 55mm)         Weight       11 oz (320g) with battery         Measurement Acquisition       3 times per second         Bargraph       61 segments, refresh interval 30ms         SAFETY         Safety Rating       IEC/EN 61010-1, 1000V CAT III, 600V CAT IV; Pollution Degree 2         Double Insulated       Yes         Electro-magnetic Compatibility       EN-61326/A2:2001         Drop Test       1m (in accordance with standard IEC-68-2-32)         Case Protection       IP54 as per EN 60529	Accuracy (±)		4	OHz to 1kH	z; 2.0% + 2	cts*		
Auto Power OFF ENVIRONMENTAL  Operating Temp.  32° to 122°F (0° to 50°C)  Storage Temp.  -4° to 158°F (-20° to 70°C)  Operating RH  ≤ 90% at 104°F (40°C)  Storage RH  MECHANICAL  Dimension  6.1 x 2.95 x 2.17" (155 x 75 x 55mm)  Weight  11 oz (320g) with battery  Measurement Acquisition  Bargraph  61 segments, refresh interval 30ms  SAFETY  Safety Rating  IEC/EN 61010-1, 1000V CAT III, 600V CAT IV; Pollution Degree 2  Double Insulated  Electro-magnetic Compatibility  Drop Test  1m (in accordance with standard IEC-68-2-32)  Case Protection	Power			9V (6LR61) a	alkaline batt	tery		
ENVIRONMENTAL         Operating Temp.       32° to 122°F (0° to 50°C)         Storage Temp.       -4° to 158°F (-20° to 70°C)         Operating RH       ≤ 90% at 104°F (40°C)         Storage RH       ≤ 50% at 140°F (60°C)         MECHANICAL       Dimension         Weight       11 oz (320g) with battery         Measurement Acquisition       3 times per second         Bargraph       61 segments, refresh interval 30ms         SAFETY       Safety Rating       IEC/EN 61010-1, 1000V CAT III, 600V CAT IV; Pollution Degree 2         Double Insulated       Yes         Electro-magnetic Compatibility       EN-61326/A2:2001         Drop Test       1m (in accordance with standard IEC-68-2-32)         Case Protection       IP54 as per EN 60529	Battery Life	> 100 hours						
Operating Temp.       32° to 122°F (0° to 50°C)         Storage Temp.       -4° to 158°F (-20° to 70°C)         Operating RH       ≤ 90% at 104°F (40°C)         Storage RH       ≤ 50% at 140°F (60°C)         MECHANICAL       Dimension         Dimension       6.1 x 2.95 x 2.17" (155 x 75 x 55mm)         Weight       11 oz (320g) with battery         Measurement Acquisition       3 times per second         Bargraph       61 segments, refresh interval 30ms         SAFETY         Safety Rating       IEC/EN 61010-1, 1000V CAT III, 600V CAT IV; Pollution Degree 2         Double Insulated       Yes         Electro-magnetic Compatibility       EN-61326/A2:2001         Drop Test       1m (in accordance with standard IEC-68-2-32)         Case Protection       IP54 as per EN 60529	Auto Power OFF	Automatic shut down after 15 minutes of no use						
Storage Temp.       -4° to 158°F (-20° to 70°C)         Operating RH       ≤ 90% at 104°F (40°C)         Storage RH       ≤ 50% at 140°F (60°C)         MECHANICAL       Dimension         Dimension       6.1 x 2.95 x 2.17" (155 x 75 x 55mm)         Weight       11 oz (320g) with battery         Measurement Acquisition       3 times per second         Bargraph       61 segments, refresh interval 30ms         SAFETY         Safety Rating       IEC/EN 61010-1, 1000V CAT III, 600V CAT IV; Pollution Degree 2         Double Insulated       Yes         Electro-magnetic Compatibility       EN-61326/A2:2001         Drop Test       1m (in accordance with standard IEC-68-2-32)         Case Protection       IP54 as per EN 60529	ENVIRONMENTAL							
Operating RH       ≤ 90% at 104°F (40°C)         Storage RH       ≤ 50% at 140°F (60°C)         MECHANICAL       Dimension       6.1 x 2.95 x 2.17" (155 x 75 x 55mm)         Weight       11 oz (320g) with battery         Measurement Acquisition       3 times per second         Bargraph       61 segments, refresh interval 30ms         SAFETY         Safety Rating       IEC/EN 61010-1, 1000V CAT III, 600V CAT IV; Pollution Degree 2         Double Insulated       Yes         Electro-magnetic Compatibility       EN-61326/A2:2001         Drop Test       1m (in accordance with standard IEC-68-2-32)         Case Protection       IP54 as per EN 60529	Operating Temp.			32° to 122°	°F (0° to 50°	°C)		
Storage RH         ✓ Storage RH       ≤ 50% at 140°F (60°C)         MECHANICAL       6.1 x 2.95 x 2.17" (155 x 75 x 55mm)         Weight       11 oz (320g) with battery         Measurement Acquisition       3 times per second         Bargraph       61 segments, refresh interval 30ms         SAFETY       Safety Rating         Double Insulated       Yes         Electro-magnetic Compatibility       EN-61326/A2:2001         Drop Test       1m (in accordance with standard IEC-68-2-32)         Case Protection       IP54 as per EN 60529	Storage Temp.		_	4° to 158°F	(-20° to 70	)°C)		
MECHANICAL Dimension 6.1 x 2.95 x 2.17" (155 x 75 x 55mm)  Weight 11 oz (320g) with battery  Measurement Acquisition 3 times per second  Bargraph 61 segments, refresh interval 30ms  SAFETY  Safety Rating IEC/EN 61010-1, 1000V CAT III, 600V CAT IV; Pollution Degree 2  Double Insulated Yes  Electro-magnetic Compatibility EN-61326/A2:2001  Drop Test 1m (in accordance with standard IEC-68-2-32)  Case Protection IP54 as per EN 60529	Operating RH	≤ 90% at 104°F (40°C)						
Dimension  6.1 x 2.95 x 2.17" (155 x 75 x 55mm)  Weight  11 oz (320g) with battery  Measurement Acquisition  Bargraph  61 segments, refresh interval 30ms  SAFETY  Safety Rating  IEC/EN 61010-1, 1000V CAT III, 600V CAT IV; Pollution Degree 2  Double Insulated  Flectro-magnetic Compatibility  Drop Test  1m (in accordance with standard IEC-68-2-32)  Case Protection  6.1 x 2.95 x 2.17" (155 x 75 x 55mm)  11 oz (320g) with battery  3 times per second  Flesh interval 30ms  EN-61 326/A2:2001  Accordance with standard IEC-68-2-32)  IP54 as per EN 60529	Storage RH			≤ 50% at	140°F (60°C	C)		
Weight  Measurement Acquisition  Bargraph  61 segments, refresh interval 30ms  SAFETY  Safety Rating  IEC/EN 61010-1, 1000V CAT III, 600V CAT IV; Pollution Degree 2  Double Insulated  Electro-magnetic Compatibility  Drop Test  1m (in accordance with standard IEC-68-2-32)  Case Protection  11 oz (320g) with battery  3 times per second  61 segments, refresh interval 30ms  Fersion  EN-61326/A2:2001  EN-61326/A2:2001  Im (in accordance with standard IEC-68-2-32)	MECHANICAL							
Measurement Acquisition  Bargraph 61 segments, refresh interval 30ms  SAFETY  Safety Rating IEC/EN 61010-1, 1000V CAT III, 600V CAT IV; Pollution Degree 2  Double Insulated Electro-magnetic Compatibility  Drop Test 1m (in accordance with standard IEC-68-2-32)  Case Protection  IP54 as per EN 60529	Dimension		6.1 x 2	2.95 x 2.17"	(155 x 75	x 55mm)		
Acquisition  Bargraph 61 segments, refresh interval 30ms  SAFETY  Safety Rating Double Insulated Electro-magnetic Compatibility Drop Test 1m (in accordance with standard IEC-68-2-32)  Case Protection  Stress Personnel  Case Protection  1 segments, refresh interval 30ms  Yes  IEC/EN 61010-1, 1000V CAT III, 600V CAT IV; Pollution Degree 2  Yes  EN-61326/A2:2001  EN-61326/A2:2001  Im (in accordance with standard IEC-68-2-32)	Weight			11 oz (320g	g) with batte	ery		
SAFETY Safety Rating IEC/EN 61010-1, 1000V CAT III, 600V CAT IV; Pollution Degree 2  Double Insulated Yes Electro-magnetic Compatibility EN-61326/A2:2001  Drop Test 1m (in accordance with standard IEC-68-2-32) Case Protection IP54 as per EN 60529		3 times per second						
Safety Rating IEC/EN 61010-1, 1000V CAT III, 600V CAT IV; Pollution Degree 2  Double Insulated Yes  Electro-magnetic Compatibility  Drop Test 1m (in accordance with standard IEC-68-2-32)  Case Protection IP54 as per EN 60529	Bargraph	61 segments, refresh interval 30ms						
Double Insulated  Electro-magnetic Compatibility  Drop Test  Case Protection  Yes  EN-61326/A2:2001  EN-61326/A2:2001  Case Protection  Im (in accordance with standard IEC-68-2-32)  IP54 as per EN 60529	SAFETY							
Electro-magnetic Compatibility  Drop Test  1m (in accordance with standard IEC-68-2-32)  Case Protection  IP54 as per EN 60529	Safety Rating	IEC/EN 61010-1, 1000V CAT III, 600V CAT IV; Pollution Degree 2						
Compatibility EN-61326/A2:2001  Drop Test 1m (in accordance with standard IEC-68-2-32)  Case Protection IP54 as per EN 60529	Double Insulated							
Drop Test1m (in accordance with standard IEC-68-2-32)Case ProtectionIP54 as per EN 60529	•	EN-61326/A2:2001						
Case Protection IP54 as per EN 60529		1m (in accordance with standard IEC-68-2-32)						
				IP54 as p	er EN 60529	9		
	CE							

<sup>\*</sup>Not including current clamp sensor accuracy

### **Repair and Calibration**

To ensure that your instrument meets factory specifications, we recommend that it be scheduled back to our factory Service Center at one-year intervals for recalibration, or as required by other standards or internal procedures.

#### For instrument repair and calibration:

You must contact our Service Center for a Customer Service Authorization Number (CSA#). This will ensure that when your instrument arrives, it will be tracked and processed promptly. Please write the CSA# on the outside of the shipping container. If the instrument is returned for calibration, we need to know if you want a standard calibration, or a calibration traceable to N.I.S.T. (Includes calibration certificate plus recorded calibration data).

Ship To: AEMC® Instruments

15 Faraday Drive

Dover, NH 03820 USA

Tel: (800) 945-2362 (Ext. 360) (603) 749-6434 (Ext. 360)

Fax: (603) 742-2346 or (603) 749-6309

repair@aemc.com

(Or contact your authorized distributor)

Costs for repair, standard calibration, and calibration traceable to N.I.S.T. are available.

NOTE: You must obtain a CSA# before returning any instrument.

#### **Technical and Sales Assistance**

If you are experiencing any technical problems, or require any assistance with the proper operation or application of your instrument, please call, mail, fax or e-mail our technical support team:

AEMC® Instruments

200 Foxborough Boulevard Foxborough, MA 02035 USA

Phone: (800) 343-1391

(508) 698-2115

Fax: (508) 698-2118

techsupport@aemc.com

www.aemc.com

NOTE: Do not ship Instruments to our Foxborough, MA address.

#### **Limited Warranty**

The Model 5231 is warranted to the owner for a period of one year from the date of original purchase against defects in manufacture. This limited warranty is given by AEMC®, not by the distributor from whom it was purchased. This warranty is void if the unit has been tampered with, abused or if the defect is related to service not performed by AEMC®.

For full and detailed warranty coverage, go to www.aemc.com. The warranty information is located in our customer service section.

#### What AEMC® will do:

If a malfunction occurs within the one-year period, you may return the instrument to us for repair, provided you submit a proof of purchase. AEMC® will, at its option, repair or replace the faulty material.

#### **Warranty Repairs**

#### What you must do to return an Instrument for Warranty Repair:

First, request a Customer Service Authorization Number (CSA#) by phone or by fax from our Service Department (see address below), then return the instrument along with the signed CSA Form. Please write the CSA# on the outside of the shipping container. Return the instrument, postage or shipment pre-paid to:

AEMC® Instruments
Service Department
15 Faraday Drive • Dover, NH 03820 USA

Tel: (800) 945-2362 (Ext. 360) (603) 749-6434 (Ext. 360)

Fax: (603) 742-2346 or (603) 749-6309

**Caution:** To protect yourself against in-transit loss, we recommend you insure your returned material.

**NOTE:** You must obtain a CSA# before returning any instrument.



02/14

99-MAN 100358 v3